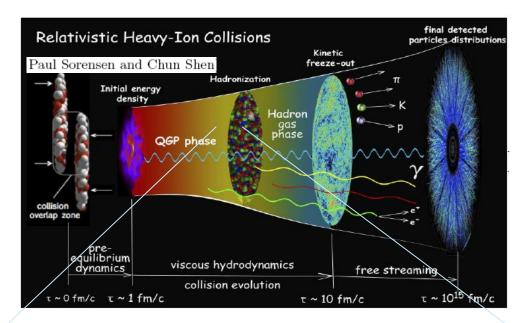
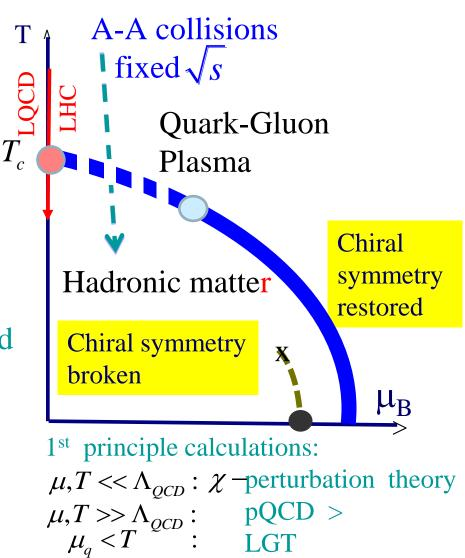
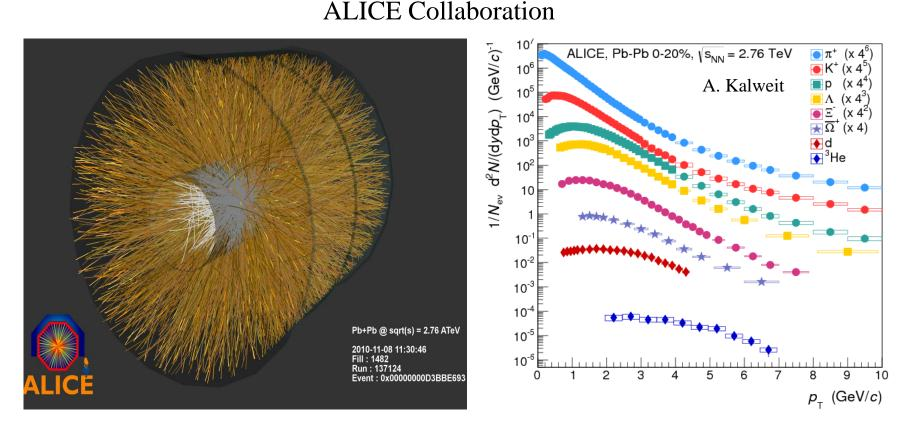
#### Probability distribution of conserved charges: chemical freezeout and the chiral crossover Krzysztof Redlich, Uni Wroclaw



- Fluctuations and correlations of conserved charges at the LHC and LQCD results With: P. Braun-Munzinger, A. Kalweit and J. Stachel
- The influence of critical fluctuations on the probability distribution of net baryon number. With B. Friman & K. Morita



#### **Excellent data of ALICE Collaboration for particle yields**



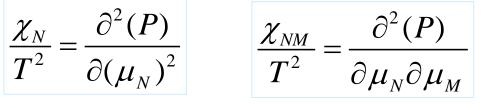
ALICE Time Projection Chamber (TPC), Time of Flight Detector (TOF), High Momentum Particle Identification Detector (HMPID) together with the Transition Radiation Detector (TRD) and the Inner Tracking System (ITS) provide information on the flavour composition of the collision fireball, vector meson resonances, as well as charm and beauty production through the measurement of leptonic observables.

#### Consider fluctuations and correlations of conserved charges

Excellent probe of:

- QCD criticality
- A. Asakawa at. al.
- S. Ejiri et al.,...
- M. Stephanov et al.,
- K. Rajagopal et al.
- freezeout conditions in HIC
- F. Karsch &
- S. Mukherjee et al.,
- P. Braun-Munzinger et al.,,

- They are quantified by susceptibilities:
  - If  $P(T, \mu_B, \mu_Q, \mu_S)$  denotes pressure, then



 $N = N_q - N_{-q}$ , N, M = (B, S, Q),  $\mu = \mu / T$ ,  $P = P / T^4$ Susceptibility is connected with variance

$$\frac{\chi_N}{T^2} = \frac{1}{VT^3} (\langle N^2 \rangle - \langle N \rangle^2)$$

• If P(N) probability distribution of N then

$$< N^n >= \sum_N N^n P(N)$$

# **Consider special case:**

P. Braun-Munzinger,
B. Friman, F. Karsch,
V Skokov &K.R.
Phys .Rev. C84 (2011) 064911
Nucl. Phys. A880 (2012) 48)

$$< N_q > \equiv \overline{N}_q =>$$

 Charge and anti-charge uncorrelated and Poisson distributed, then

P(N) the Skellam distribution

$$P(N) = \left(\frac{\overline{N_q}}{\overline{N}_{-q}}\right)^{N/2} I_N(2\sqrt{\overline{N}_{-q}}\overline{N_q}) \exp[-(\overline{N}_{-q} + \overline{N}_q)]$$

Then the susceptibility

$$\frac{\chi_N}{T^2} = \frac{1}{VT^3} (\langle N_q \rangle + \langle N_{-q} \rangle)$$

## **Consider special case: particles carrying** $q = \pm 1, \pm 2, \pm 3$

P. Braun-Munzinger,
B. Friman, F. Karsch,
V Skokov &K.R.
Phys .Rev. C84 (2011) 064911
Nucl. Phys. A880 (2012) 48)

#### The probability distribution

$$\langle S_{-q} \rangle \equiv \overline{S}_{-q}$$
  
 $q = \pm 1, \pm 2, \pm 3$ 

$$P(S) = \left(\frac{\bar{S}_{1}}{\bar{S}_{\bar{1}}}\right)^{\frac{S}{2}} \exp\left[\sum_{n=1}^{3} (\bar{S}_{n} + \bar{S}_{\bar{n}})\right]$$
$$\sum_{i=-\infty}^{\infty} \sum_{k=-\infty}^{\infty} (\frac{\bar{S}_{3}}{\bar{S}_{\bar{3}}})^{k/2} I_{k} (2\sqrt{\bar{S}_{3}\bar{S}_{\bar{3}}})$$
$$\left(\frac{\bar{S}_{2}}{\bar{S}_{\bar{2}}}\right)^{i/2} I_{i} (2\sqrt{\bar{S}_{2}\bar{S}_{\bar{2}}})$$
$$\left(\frac{\bar{S}_{1}}{\bar{S}_{\bar{1}}}\right)^{-i-3k/2} I_{2i+3k-S} (2\sqrt{\bar{S}_{1}\bar{S}_{\bar{1}}})$$

Correlations

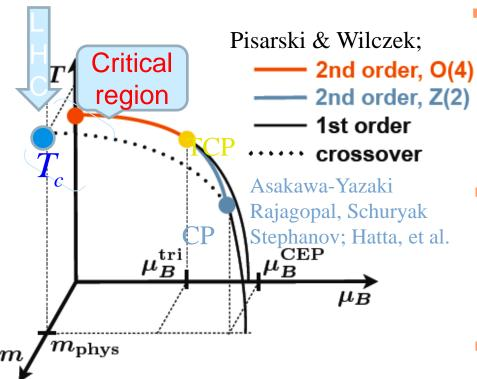
$$\frac{\chi_{NM}}{T^2} = \frac{1}{VT^3} \sum_{n=-q_N}^{q_N} \sum_{m=-q_M}^{q_M} nm \langle N_{n,m} \rangle$$

 $\langle N_{n,m} \rangle$ , is the mean number of particles , carrying charge N = n and M = m.

#### Fluctuations

$\frac{\chi_S}{T^2} =$	$\frac{1}{VT^3} \sum^{ q } n^2 (\langle S_n \rangle + \langle S_{-n} \rangle)$
	n=1

#### **Deconfinement and chiral symmetry restoration in QCD**



See also:

Y. Aoki, S. Borsanyi, S. Durr, Z. Fodor, S. D. Katz, *et al.* JHEP, 0906 (2009)

The QCD chiral transition is crossover Y.Aoki, et al Nature (2006) and appears in the O(4) critical region

O. Kaczmarek et.al. Phys.Rev. D83, 014504 (2011)

• Chiral transition temperature  $T_c = 155(1)(8)$  MeV T. Bhattacharya et.al.

Phys. Rev. Lett. 113, 082001 (2014)

 Deconfinement of quarks sets in at the chiral crossover
 A.Bazavov, Phys.Rev. D85 (2012) 054503

• The shift of  $T_c$  with chemical potential

 $T_{c}(\mu_{B}) = T_{c}(0)[1 - 0.0066 \cdot (\mu_{B} / T_{c})^{2}]$ 

Ch. Schmidt Phys.Rev. D83 (2011) 014504

#### **Probing O(4) chiral criticality with charge fluctuations**

Due to expected O(4) scaling in QCD the free energy:

$$P = P_{R}(T, \mu_{q}, \mu_{I}) + b^{-1}P_{S}(b^{(2-\alpha)^{-1}}t(\mu), b^{\beta\delta/\nu}h)$$

Generalized susceptibilities of net baryon number

$$c_{B}^{(n)} = \frac{\partial^{n} (P/T^{4})}{\partial (\mu_{B}/T)^{n}} = c_{R}^{(n)} + c_{S}^{(n)} \text{ with } \frac{c_{s}^{(n)}}{c_{s}^{(n)}} \Big|_{\mu=0} = d h^{(2-\alpha-n/2)/\beta\delta} f_{\pm}^{(n)}(z)$$

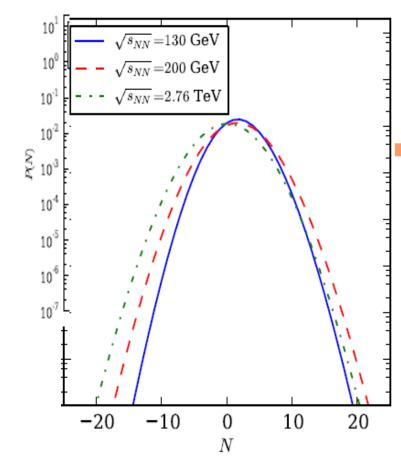
• At  $\mu = 0$  only  $c_B^{(n)}$  with  $n \ge 6$  receive contribution from  $c_S^{(n)}$ • At  $\mu \ne 0$  only  $c_B^{(n)}$  with  $n \ge 3$  receive contribution from  $c_S^{(n)}$ 

•  $c_B^{n=2} = \chi_B / T^2$  Generalized susceptibilities of the net baryon number non critical with respect to O(4)

7

#### Variance at 200 GeV AA central coll. at RHIC

P. Braun-Munzinger, et al. Nucl. Phys. A880 (2012) 48)



STAR Collaboration data in central coll. 200 GeV Consistent with Skellam distribution

$$\frac{\langle p \rangle + \langle \overline{p} \rangle}{\sigma^2} = 1.022 \pm 0.016 \qquad \frac{\chi_1}{\chi_3} = 1.076 \pm 0.035$$

Consider ratio of cumulants in in the whole momentum range:

$$\frac{\sigma^2}{p - p} = 6.18 \pm 0.14 \text{ in } 0.4 < p_t < 0.8 GeV$$
  
$$\frac{p + p}{p - p} = 7.67 \pm 1.86 \text{ in } 0.0 < p_t < \infty GeV$$

# Constructing net charge fluctuations and correlation from ALICE data

Net baryon number susceptibility

$$\frac{\chi_B}{T^2} \approx \frac{1}{VT^3} \left( \left\langle p \right\rangle + \left\langle N \right\rangle + \left\langle \Lambda + \Sigma_0 \right\rangle + \left\langle \Sigma^+ \right\rangle + \left\langle \Sigma^- \right\rangle + \left\langle \Xi^- \right\rangle + \left\langle \Xi^0 \right\rangle + \left\langle \Omega^- \right\rangle + \overline{par} \right)$$

#### Net strangeness

$$\begin{split} \frac{\chi_{s}}{T^{2}} \approx &\frac{1}{VT^{3}} \left( \left\langle K^{+} \right\rangle + \left\langle K^{0}_{s} \right\rangle + \left\langle \Lambda + \Sigma_{0} \right\rangle + \left\langle \Sigma^{+} \right\rangle + \left\langle \Sigma^{-} \right\rangle + 4 \left\langle \Xi^{-} \right\rangle + 4 \left\langle \Xi^{0} \right\rangle + 9 \left\langle \Omega^{-} \right\rangle + \overline{par} \\ &- \left( \Gamma_{\varphi \to K^{+}} + \Gamma_{\varphi \to K^{-}} + \Gamma_{\varphi \to K^{0}_{s}} + \Gamma_{\varphi \to K^{0}_{L}} \right) \left\langle \varphi \right\rangle \; ) \end{split}$$

 $\frac{\chi_{QS}}{T^2} \approx \frac{1}{VT^3} \left( \left\langle K^+ \right\rangle + 2 \left\langle \Xi^- \right\rangle + 3 \left\langle \Omega^- \right\rangle + \overline{par} \right. \\ \left. - \left( \Gamma_{\varphi \to K^+} + \Gamma_{\varphi \to K^-} \right) \left\langle \varphi \right\rangle - \left( \Gamma_{K_0^* \to K^+} + \Gamma_{K_0^* \to K^-} \right) \left\langle K_0^* \right\rangle \right)$ 

#### $\chi_B$ , $\chi_S$ , $\chi_{QS}$ constructed from ALICE particle yields

• use also  $\Sigma^0 / \Lambda = 0.278$  from pBe at  $\sqrt{s} = 25 \ GeV$ 

- Net baryon fluctuations
- Net strangeness fluctuations

$$\frac{\chi_B}{T^2} \approx \frac{1}{VT^3} (203.7 \pm 11.4)$$

$$\frac{\chi_s}{T^2} \approx \frac{1}{VT^3} (504.2 \pm 16.8)$$

Charge-Strangeness corr.

$$\frac{\chi_{QS}}{T^2} \approx \frac{1}{VT^3} (191 \pm 12)$$

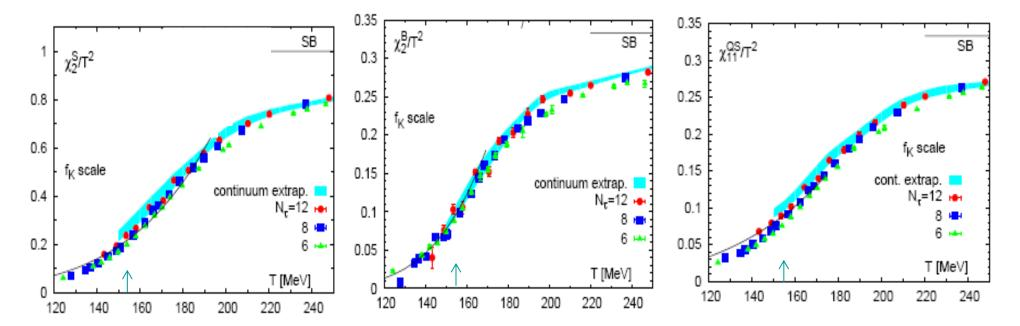
Ratios is volume independent

$$\frac{\chi_B}{\chi_S} = 0.404 \pm 0.026$$
 and

$$\frac{\chi_B}{\chi_{QS}} = 1.066 \pm 0.09$$

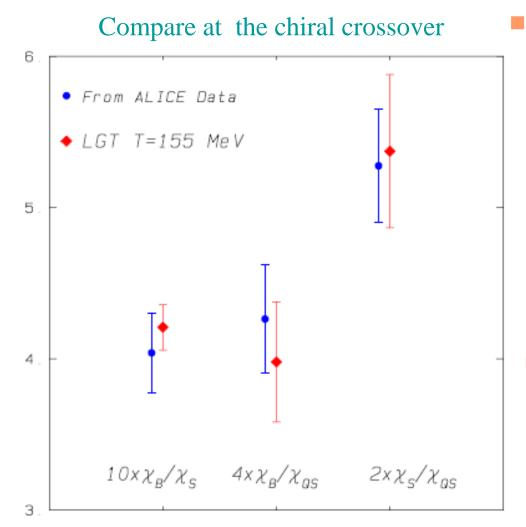
#### **Compare the ratio with LQCD data:**

A. Bazavov, H.-T. Ding, P. Hegde, O. Kaczmarek, F. Karsch, E. Laermann, Y. Maezawa and S. Mukherjee Phys.Rev.Lett. 113 (2014) and HotQCD Coll. A. Bazavov et al. Phys.Rev. D86 (2012) 034509



Is there a temperature where calculated ratios from ALICE data agree with LQCD?

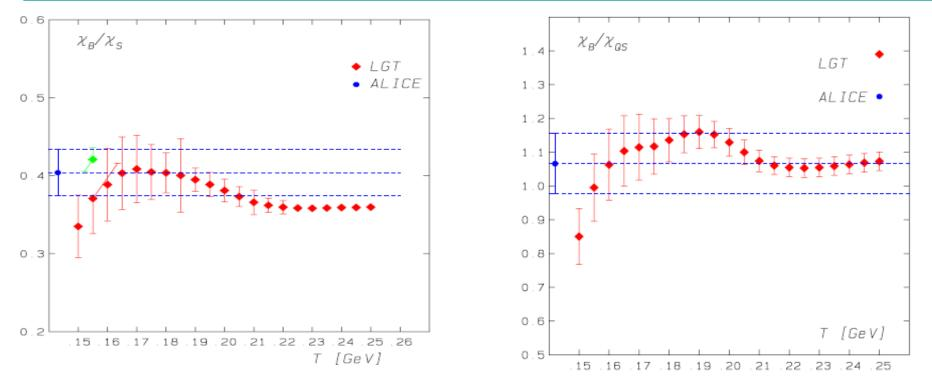
### Baryon number, strangeness and Q-S correlations



There is a very good agreement, within systematic uncertainties, between extracted susceptibilities from ALICE data and LQCD at the chiral crossover

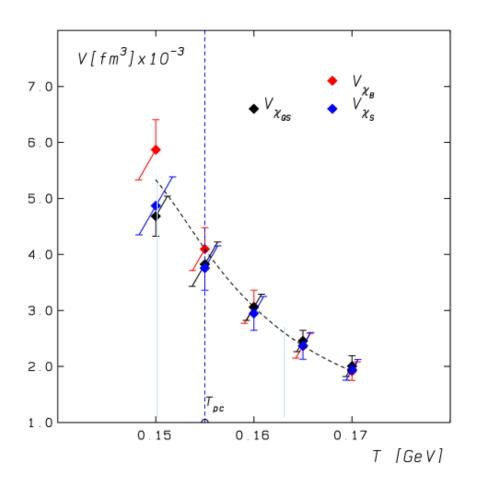
 How unique is the determination of the temperature at which such agreement holds?

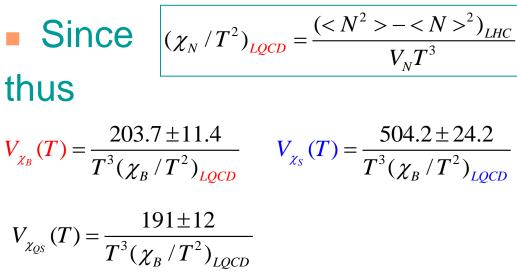
# Consider T-dependent LQCD ratios and compare with ALICE data



- The LQCD susceptibilities ratios are weakly T-dependent for  $T \ge T_c$
- We can reject  $T \le 0.15 \text{ GeV}$  for saturation of  $\chi_B, \chi_S$  and  $\chi_{QS}$  at LHC and fixed to be in the range  $0.15 < T \le 0.21 \text{ GeV}$ , however
- LQCD => for T > 0.163 GeV thermodynamics cannot be anymore described by the hadronic degrees of freedom

#### Extract the volume by comparing data with LQCD

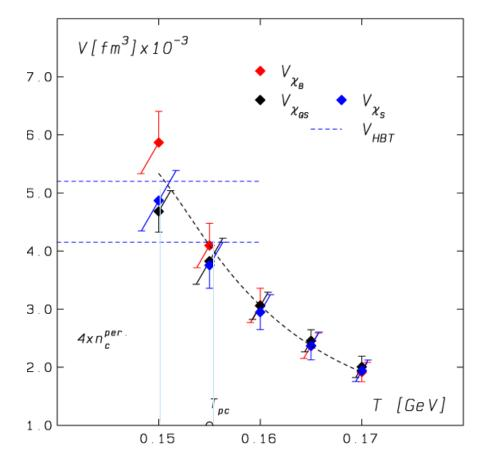




 All volumes, should be equal at a given temperature if originating from the same source, thus

T > 150 MeV

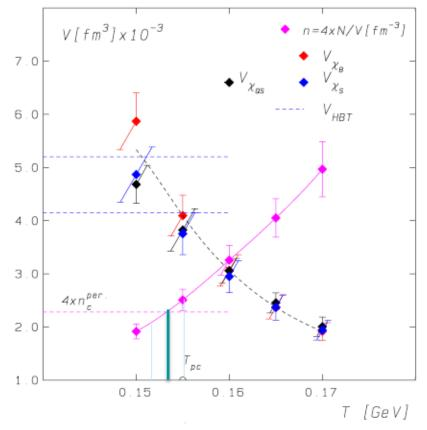
#### Constraining the volume from HBT and percolation theory



• Some limitation on volume from Hanbury-Brown–Twiss: HBT volume  $V_{HBT} = (2\pi)^{3/2} R_l R_o R_s$ . Take ALICE data from pion interferometry  $V_{HBT} = 4800 \pm 640 \text{ fm}^{-3}$ If the system would decouple at the chiral crossover, then  $V \ge V_{HBT}$ 

From these results: variance extracted from LHC data and HBT consistent with LQCD for  $150 < T \le 156$  MeV and the fireball volume  $V \approx 4500 \pm 500$  fm<sup>3</sup>

#### Particle density and percolation theory



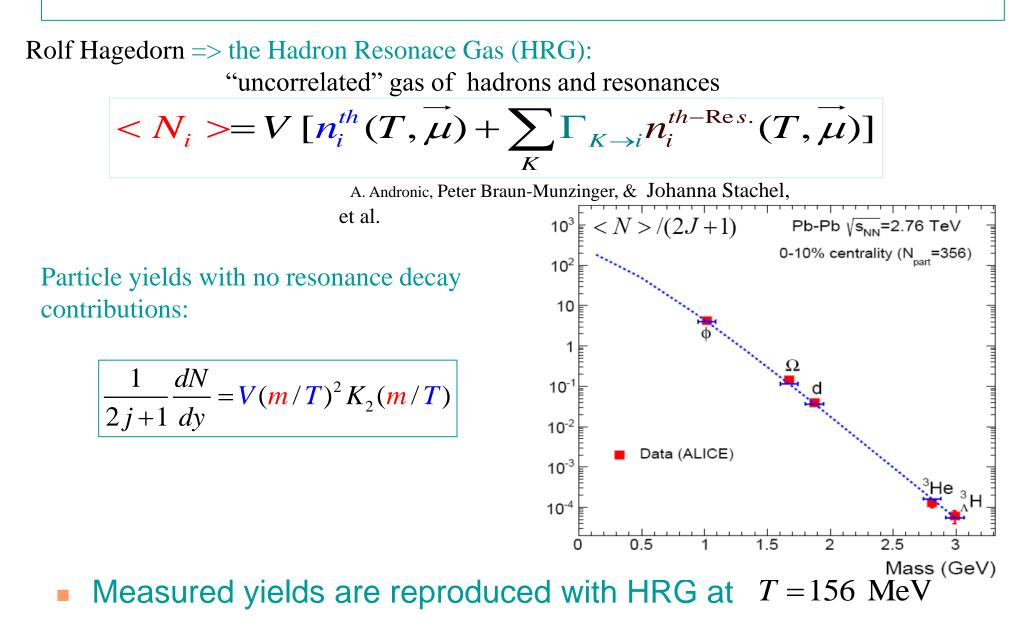
- Density of particles at a given volume  $n(T) = \frac{N_{total}^{exp}}{V(T)}$
- Total number of particles in HIC at LHC, ALICE

$$\langle N_t \rangle = 3\langle \pi \rangle + 4\langle p \rangle + 4\langle K \rangle + (2 + 4 \times 0.2175) \langle \Lambda_{\Sigma} \rangle + 4\langle \bar{\Xi} \rangle + 2\langle \bar{\Omega} \rangle, \langle N_t \rangle = 2486 \pm 146$$

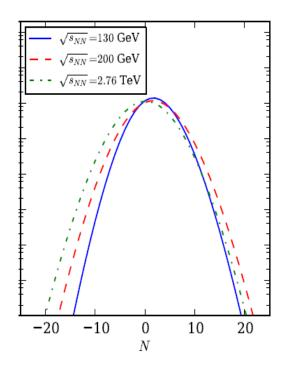
• Percolation theory: 3-dim system of objects of volume  $V_0 = 4/3\pi R_0^3$  $n_c = \frac{1.22}{V}$  take  $R_0 \approx 0.8 \, fm \implies n_c \approx 0.57 \, [fm^{-3}] \implies T_c^p \approx 154 \, [MeV]$ 

P. Castorina, H. Satz &K.R. Eur.Phys.J. C59 (2009)

#### Thermal origin of particle yields with respect to HRG



# What is the influence of O(4) criticality on P(N)?



• For the net baryon number use the Skellam distribution (HRG baseline)  $P(N) = \left(\frac{B}{\overline{B}}\right)^{N/2} I_N(2\sqrt{B\overline{B}}) \exp[-(B+\overline{B})]$ as the reference for the non-critical behavior

 Calculate P(N) in an effective chiral model which exhibits O(4) scaling and compare to the Skellam distribution

$$P(N) = \frac{Z_C(N)}{Z_{GC}} e^{\frac{\mu N}{T}}$$

#### Modelling O(4) transtion: effective Lagrangian and FRG

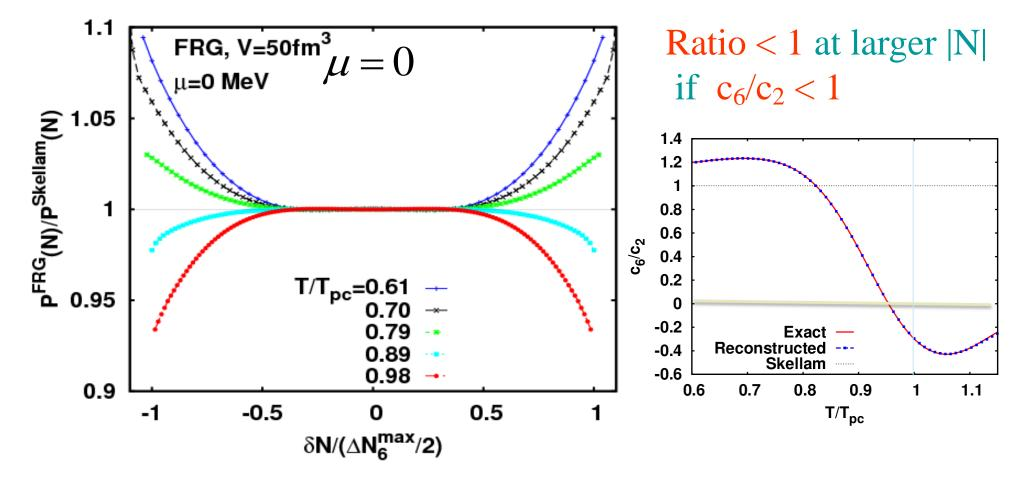
$$\mathscr{L}_{\text{QM}} = \bar{q}[i\gamma_{\mu}\partial^{\mu} - g(\sigma + i\gamma_{5}\vec{\tau}\cdot\vec{\pi})]q + \frac{1}{2}(\partial_{\mu}\sigma)^{2} + \frac{1}{2}(\partial_{\mu}\vec{\pi})^{2} - U(\sigma,\vec{\pi})$$

Effective potential is obtained by solving *the exact flow equation* (Wetterich eq.) with the approximations resulting in the O(4) <u>critical exponents</u>

J. Berges, D. U. Jungnickel & C. Wetterich; B.J. Schaefer & J. Wambach; B. Stokic, B. Friman & K.R.  $\partial_k \Omega_k(\sigma) = \frac{Vk^4}{12\pi^2} \left| \sum_{i=\pi,\sigma} \frac{d_i}{E_{i,k}} [1 + 2n_B(E_{i,k})] - \frac{2\nu_q}{E_{a,k}} [1 - n_F(E_{q,k}^+) - n_F(E_{q,k}^-)] \right|$  $E_{\pi,k} = \sqrt{k^2 + \Omega'_k}$  $E_{m \sigma,k} = \sqrt{k^2 + \Omega_k' + 2 
ho \Omega_k''}$  $E_{q,k} = \sqrt{k^2 + 2g^2
ho} \ \Omega_k' \equiv rac{\partial\Omega_k}{\partial(\sigma^2/2)}$ Full propagators with  $k < q < \Lambda$  $\Gamma_{\Lambda} = S_{\text{classical}}$ Integrating from  $k=\Lambda$  to k=0 gives a full quantum effective potential Put  $\Omega_{k=0}(\sigma_{\min})$  into the integral formula for P(N)

# The influence of O(4) criticality on P(N) for $\mu = 0$

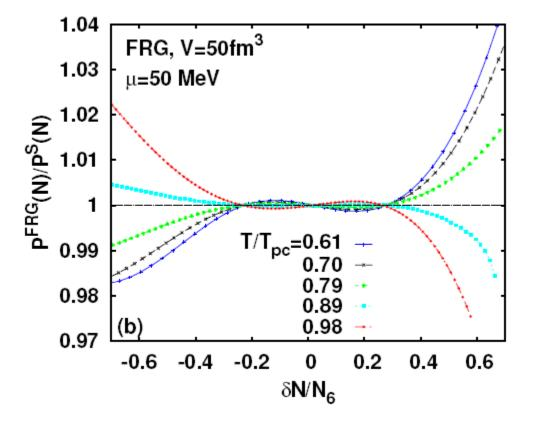
Take the ratio of P<sup>FRG</sup>(N) which contains O(4) dynamics to Skellam distribution with the same Mean and Variance at different T / T<sub>pc</sub> K. Morita, B. Friman &K.R. (QM model within renormalization group FRG)



# The influence of O(4) criticality on P(N) at $\mu \neq 0$

Take the ratio of  $P^{FRG}(N)$  which contains O(4) dynamics to Skellam distribution with the same Mean and Variance near  $T_{pc}(\mu)$ 

K. Morita, B. Friman et al.



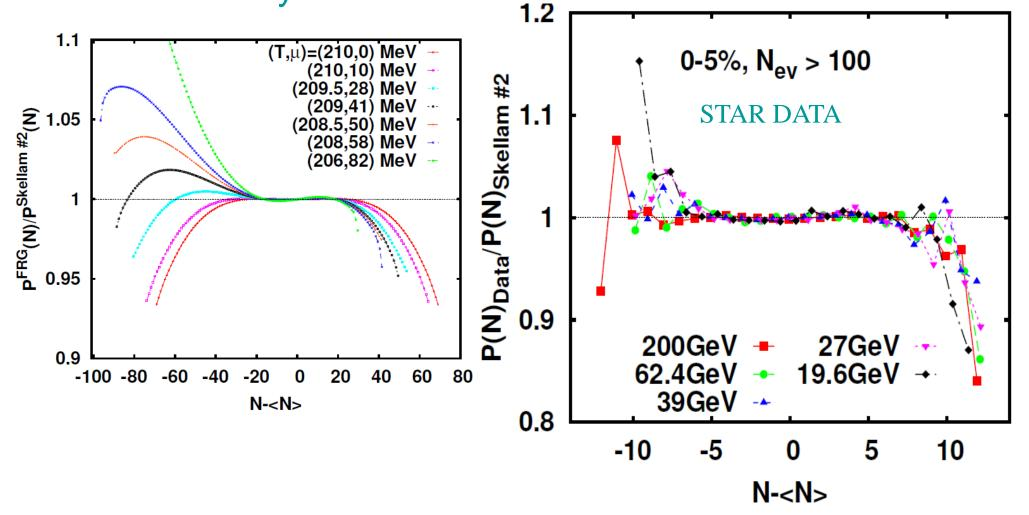
Asymmetric P(N) N > < N >
 Near T<sub>pc</sub>(µ) the ratios less than unity for

#### Probability distribution of net proton number STAR Coll. data at RHIC Thanks to Nu Xu and Xiofeng Luo 0-5% 200GeV 5-10% 200Ge 0.1 10-20% 200Ge\ 0.1 20-30% 200GeV 30-40% 200GeV 0.01 STAR data 0.01 0.001 0.001 2 0.0001 D N N 0.0001 1e-05 1e-05 1e-06 0-5% 19.6 5-10% 19.6 10-20% 19.6Ge 1e-06 1e-07 20-30% 19.6Ge\ 30-40% 19.6GeV 1e-08 1e-07 15 -15 -10 -5 10 20 -20 5 -10 -5 15 20 25 0 5 10 Ν

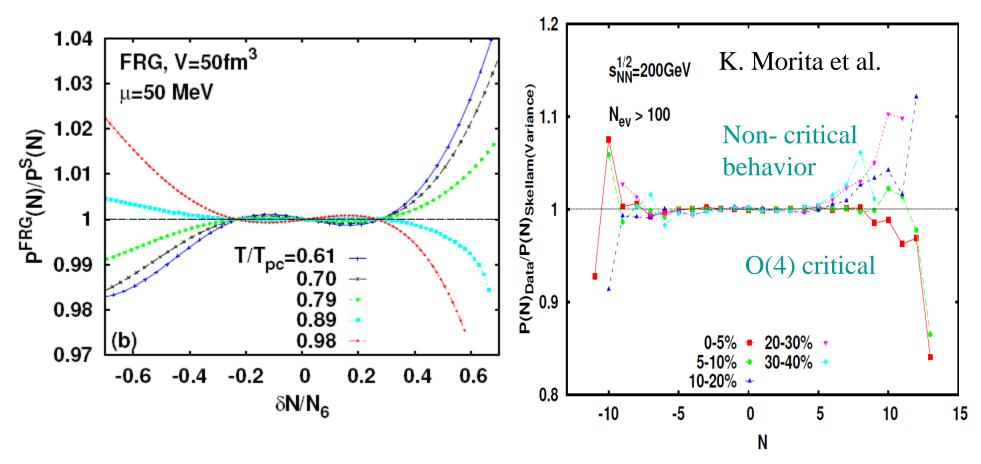
Do we also see the O(4) critical structure in these probability distributions ? Efficiency uncorrected data!!

## The influence of O(4) criticality on P(N) for $\mu \neq 0$

 In central collisions the probability behaves as being influenced by the chiral transition K. Morita, B. Friman & K.R.



## **Centrality dependence of probability ratio**



 For less central collisions, the freezeout appears away of the pseudocritical line, resulting in an absence of the O(4) critical structure in the probability ratio.

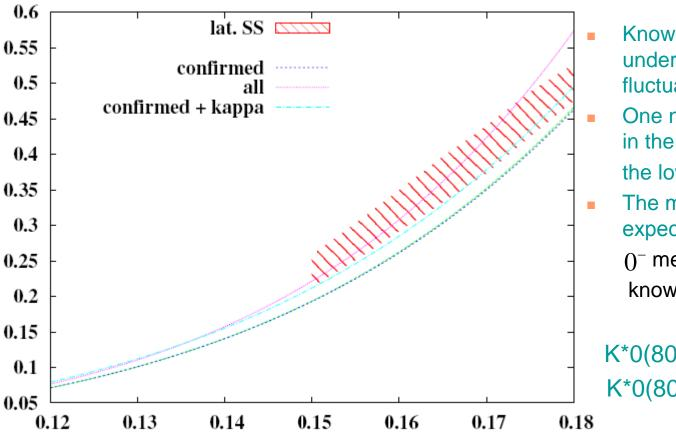
### **Conclusions:**

From a direct comparison of fluctuations constructed from ALICE data, and LQCD results one concludes that:

 there is thermalization in heavy ion collisions at the LHC and the 2nd order charge fluctuations and correlations are saturated at the chiral crossover temperature

Skellam distribution, and its generalization, is a good approximation of the net charge probability distribution P(N) for small N. The chiral criticality sets in at larger N>3 and implies deviation from Skellam distribution.

#### **Missing resonances in strangeness fluctuations**

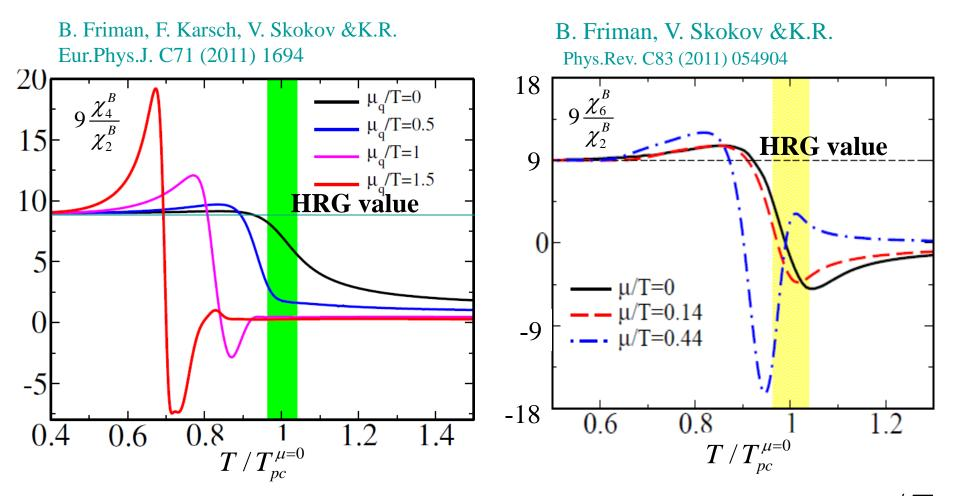


Pok Man Lo, M. Marczenko et al.

- Known strange hadrons underestimate LGT strangeness fluctuations
- One needs to include states expected in the Quark Model, particularly the low lying strange-hadrons
- The main contribution is due to expected "kappa" K\*(800) strange ()<sup>-</sup> meson in addition to already known 1<sup>-</sup> state

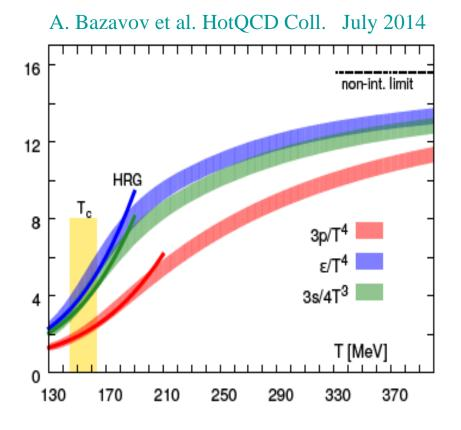
K\*0(800) MASS 682±29 MeV K\*0(800) WIDTH 547±24 MeV

#### Ratios of cumulants at finite density in PQM model with FRG

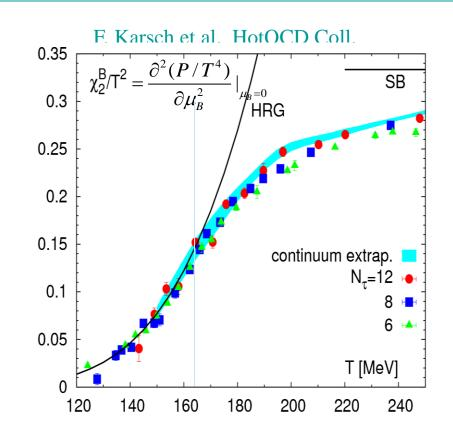


Deviations from low -T HRG values are increasing with  $\mu/T$ and the cumulant order . Negative fluctuations near the chiral crossover.

#### Excellent description of the QCD Equation of States by Hadron Resonance Gas



 "Uncorrelated" Hadron Gas provides an excellent description of the QCD equation of states in confined phase



 "Uncorrelated" Hadron Gas provides also an excellent description of net baryon number fluctuations